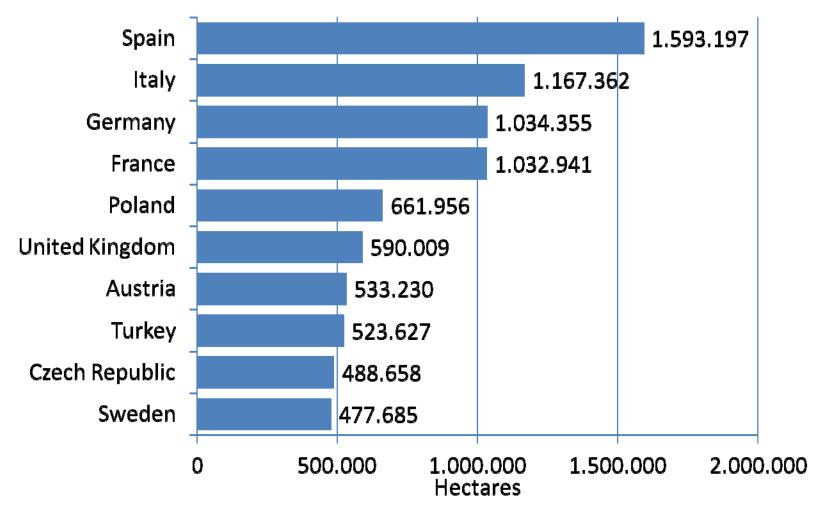


# Organic Agriculture in Europe 2012: Graphs

Helga Willer and Julia Lernoud, Research Institute of Organic Agriculture (FiBL), CH-Frick Diana Schaack, Agricultural Information Company (AMI), DE-Bonn

#### Europe: The ten countries with the largest organic area 2012

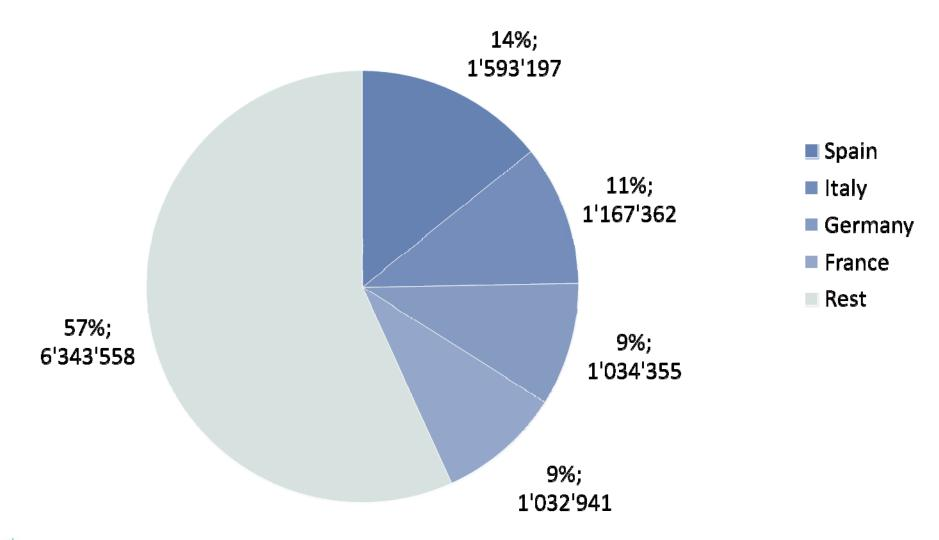
Source: OrganicDataNetwork Survey 2013 based on national data sources and FiBL-AMI survey 2014





# Europe: Distribution of organically managed agricultural land by country 2012 (Total: 11.2 million hectares)

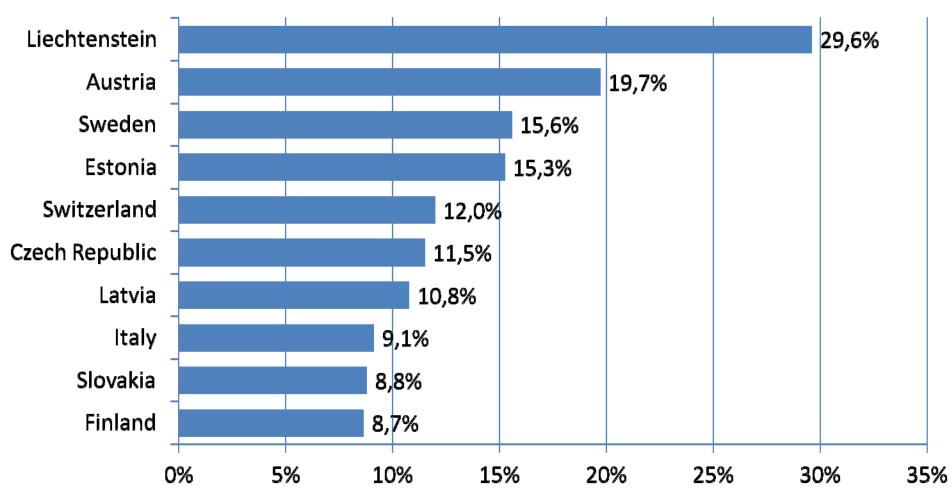
Source: OrganicDataNetwork Survey 2013 based on national data sources and FiBL-AMI survey 2014





### Europe: The countries with the highest share of organic agricultural land 2012

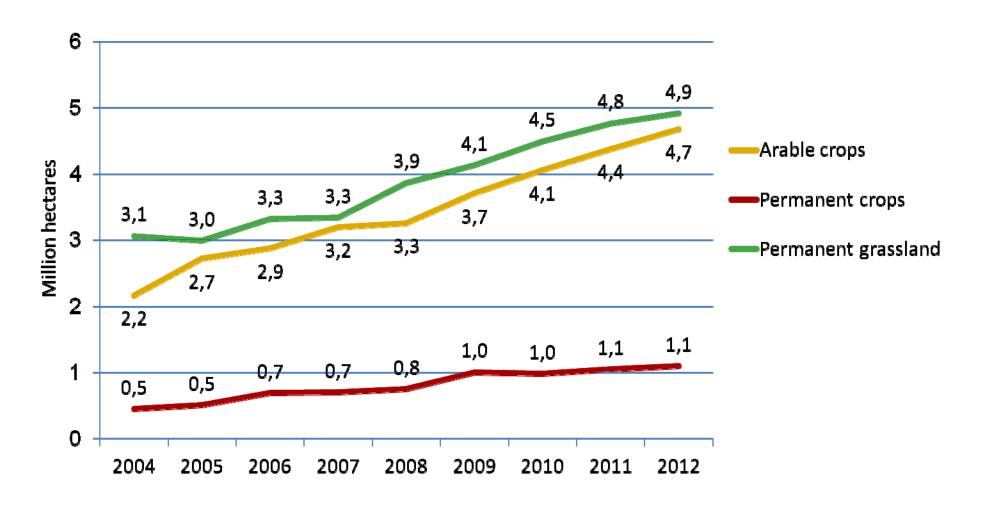
Source: OrganicDataNetwork Survey 2013 based on national data sources and FiBL-AMI survey 2014





#### Development of the organic land by land use type 2004-2012

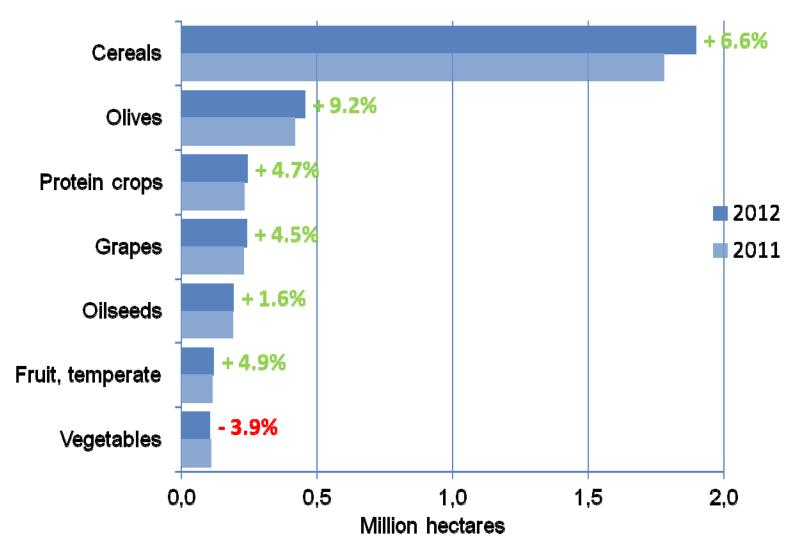
Source: FiBL-IFOAM-SOEL-Surveys 1999-2014, OrganicDataNetwork 2013





#### Development of organic crops/crop groups in Europe 2004-2012

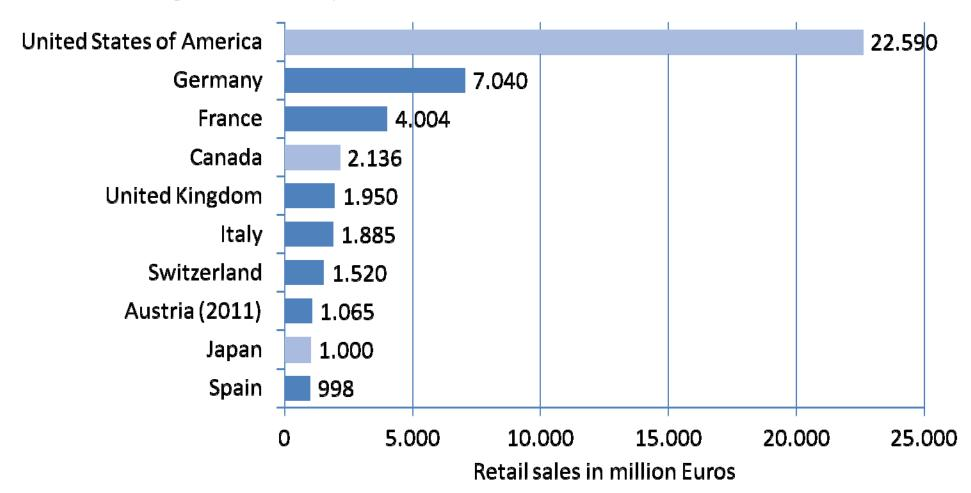
Source: FiBL-AMI-OrganicdataNetwork survey 2013 and 2014





### The ten countries with the largest markets for organic food globally in 2012

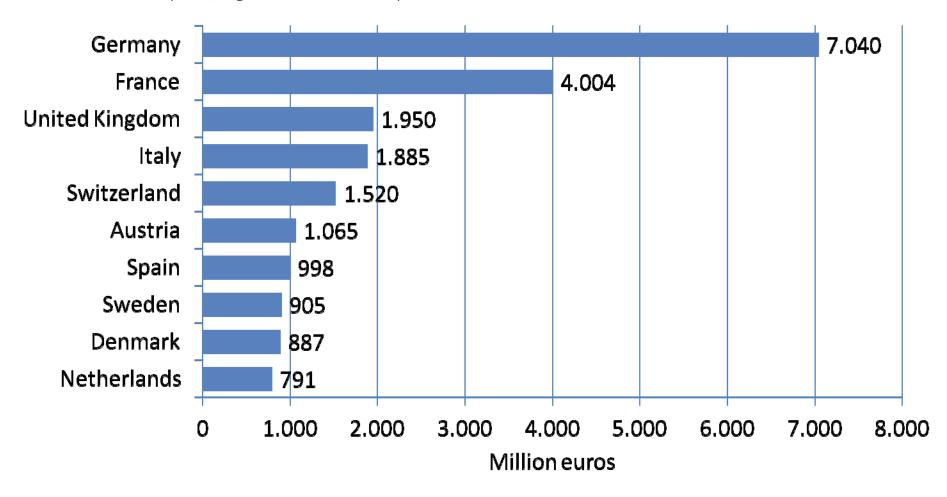
Source: FiBL-AMI-OrganicDataNetwork survey 2014





# The European market for organic food and drink: The countries with the highest sales 2012

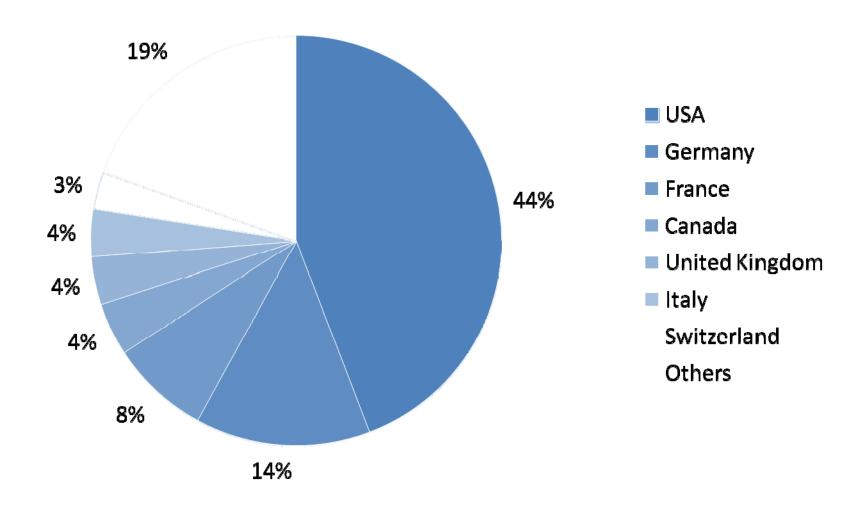
Source: FiBL-AMI Survey 2014, OrganicDataNetwork Survey 2013





#### Global market: Distribution of retail sales value by country

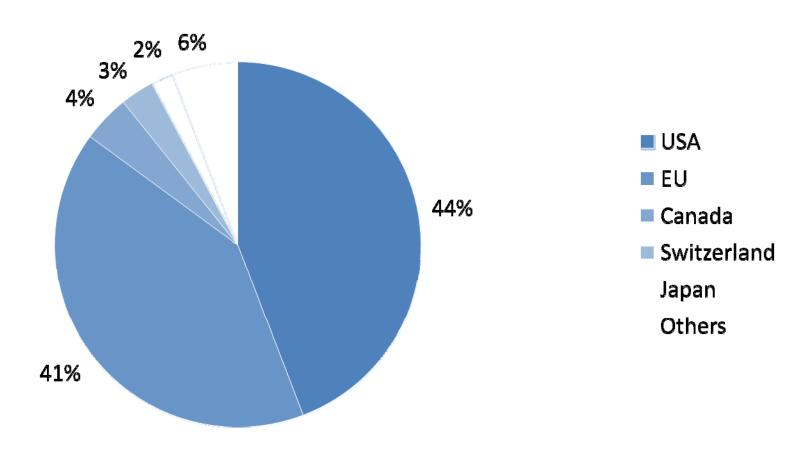
Source: FiBL-AMI-OrganicDataNetwork survey 2014, based on retail sales with organic food





### Global market: Distribution of retail sales value by single markets 2012

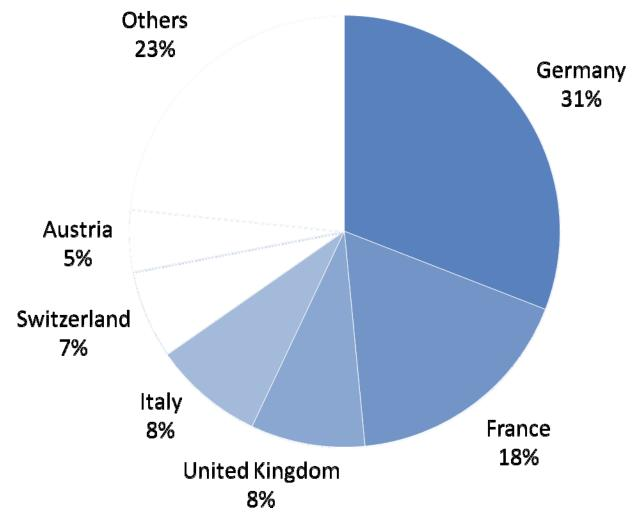
Source: FiBL-AMI-OrganicDataNetwork survey 2014, based on retail sales with organic food





# Europe: Distribution of sales of organic food and drink by country 2012 (total: 22.8 billion euros)

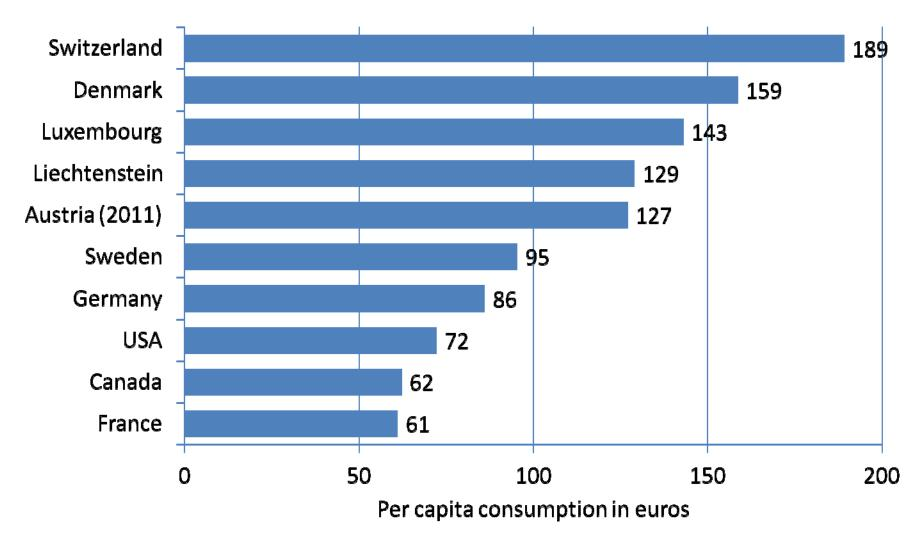
Source: FiBL-AMI Surveys 2006-2014, OrganicDataNetwork Survey 2013





#### The ten countries with the highest per capita consumption 2012

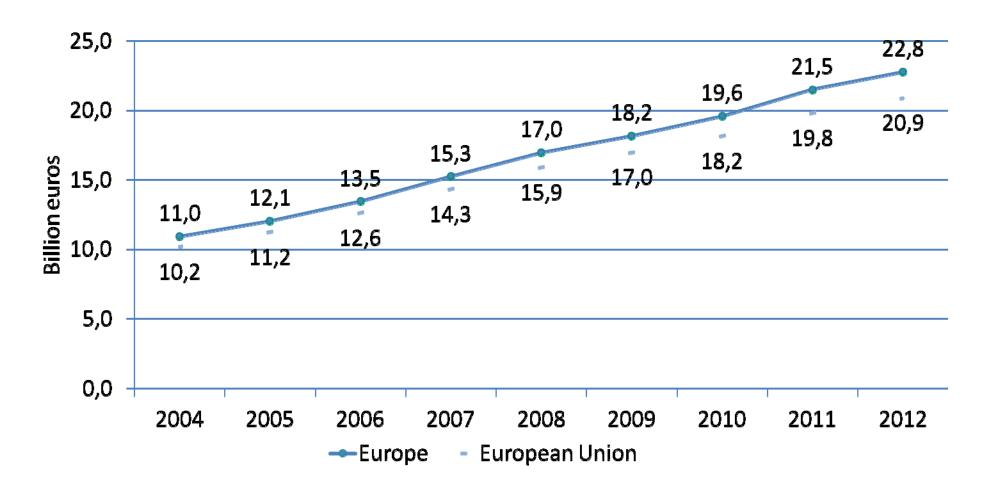
Source: FiBL-AMI-OrganicDataNetwork survey 2014





#### **Europe and European Union: Market development 2004-2012**

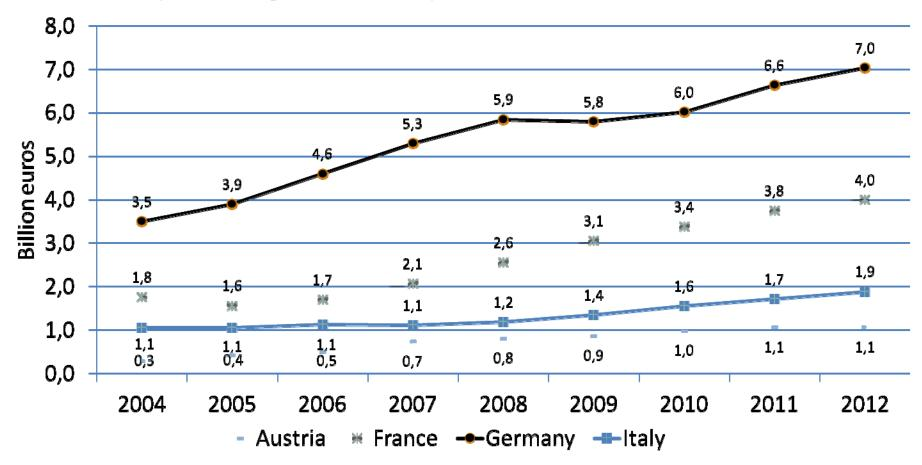
Source: FiBL-AMI Surveys 2006-2014, OrganicDataNetwork Survey 2013





## European Union: Market development in selected countries 2004-2012


Source: FiBL-AMI Surveys 2006-2014, OrganicDataNetwork Survey 2013





#### The ten countries with the highest per capita consumption 2012

Source: FiBL-AMI-OrganicDataNetwork survey 2014





#### OrganicDataNetwork, FP 7, 2012-2014



Funded under the 7th Framework Programme for Research and Technological Development

- > Running 2012-2014
- Coordinator: Prof. Dr. RaffaeleZanoli, University of Ancona
- AlM: The OrganicDataNetwork project aims to increase the transparency of the European market for organic food through better availability of market intelligence about the European organic sector in order to meet the needs of policy makers and market actors.

The OrganicDataNetwork project will:

- provide an overview of all relevant public and private organic data collectors:
- organic markets in Europe, and produce a European database after having checked their reliability and consistency;
- develop a set of practical recommendations on data collection and dissemination (Code of Practice and a manual);
- improve the availability and the quality of published market reports on the organic sector in a number of case study countries;
- > lay the foundations for a long-term collaboration on organic market data collection.

